

EV2-MM71.1 • Kit Information

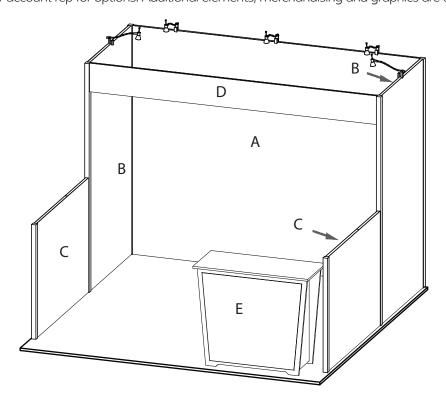
10' x 10' Inline • Total height 92"

10 x 10 wallframe rental kit to include:

- (1) 115" x 92" high backwall
- (2) 46" x 92" returns
- (2) 57.5" x 46" pony walls (optional not in base kit)
- (1) 115" x 11.5" header
- (4) clamp on lights
- (1) white "EV2" locking standalone counter, 46"w x 20"d black laminate top

CHOICE of black, white, or gray sintra provided standard for all solid infill walls that do not have graphics, unless described otherwise *White laminate standard for EV2 wall counter sides and standalone counter front and sides

Consult your account rep for options. Additional elements, merchandising and graphics are available



GRAPHIC SPECS

- A. (1) 115" w x 92" h Sintra graphic mural
- B. (2) 46"w x 92" h Sintra Graphic panel
- C. (2) 57.5" w x 46" h Sintra Graphic panel
- D. (1) 115" w x 11.5" h Sintra Graphic mural
- E. (1) 40"w x 35" h Profile cut Sintra Counter Graphic


KIT PACKAGE PRICING DOES NOT INCLUDE chairs, benches, tables, computers, monitors/cables, and carpet. Additional elements, merchandising and graphics are available through your account representative.

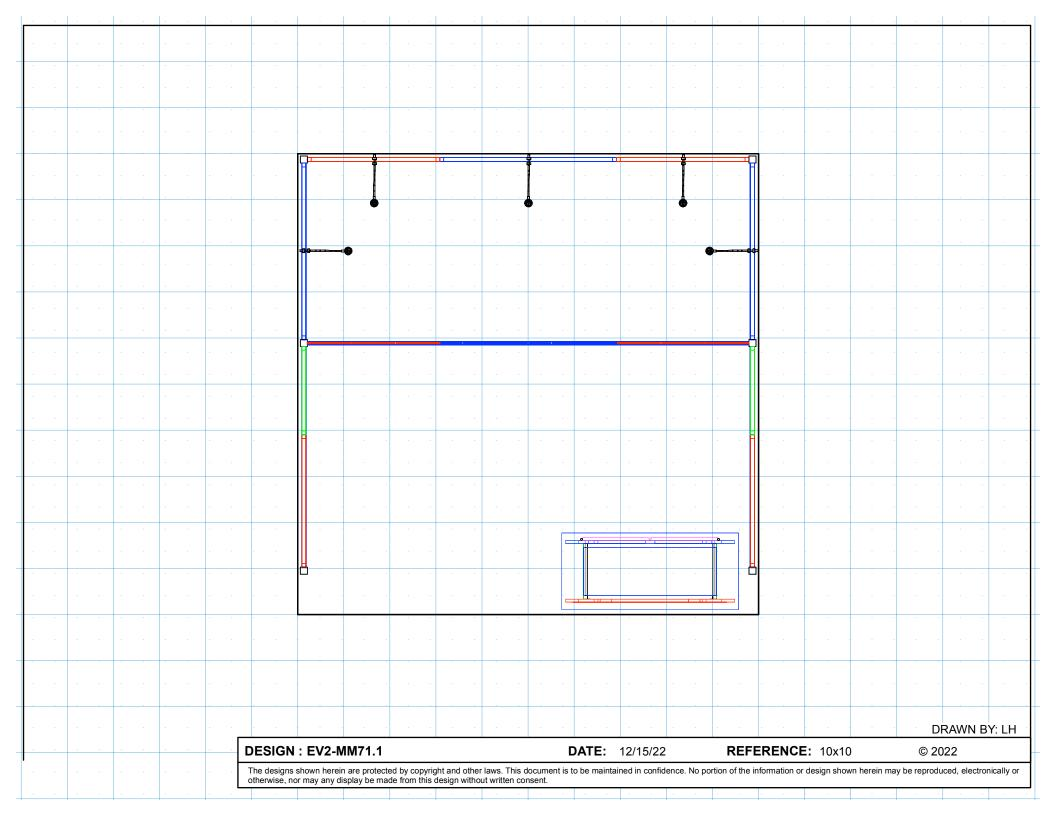
Please follow our graphic file submission guidelines for all printed elements to avoid resubmission requests and delay. Allow at least 10 business days for graphic production.

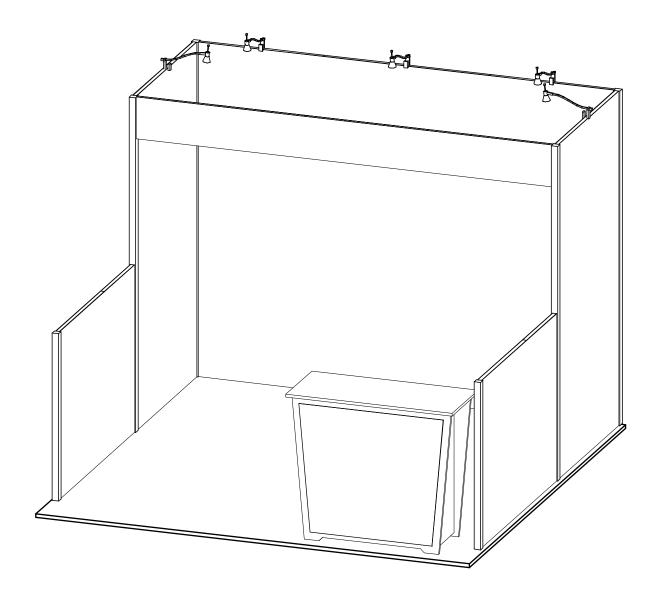






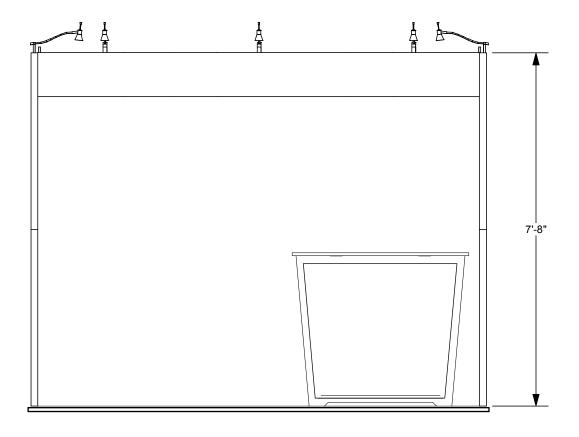






DRAWN BY: LH

DESIGN: EV2-MM71.1 DATE: 12/15/22 **REFERENCE:** 10x10 © 2022



DRAWN BY: LH

DESIGN: EV2-MM71.1 DATE: 12/15/22 **REFERENCE:** 10x10

© 2022